Cultons & Marvellous Creatures & Marvellous poinsters

A magical art exhibition for your own little monsters

He pukapuka mahi toi Art activity book

Discovering New Zealand's National Art Collection through the curious eyes of our tamariki



TOI .\RT This book explores how art, artists, and storytelling use tipua (supernatural beings).

🥕 for me

special notes

to read some

Monsters and creatures can help explain things we can't see, or strange things that happen. Dragons. Unicorns. Gnomes!


0

C

The painting *Goblin market* is filled with lots of hidden things. Fill in the blank spaces with what you think they might be – and then turn the page for the reveal!



Shadows and silhouettes can play tricks on us and make us see things that aren't really there. Was this what you were expecting?



We all know stories involving creatures and monsters. They come in all shapes and sizes and in all forms of beings: big, small, cute, **whakamataku** (scary)! Find the monster features in the word search.

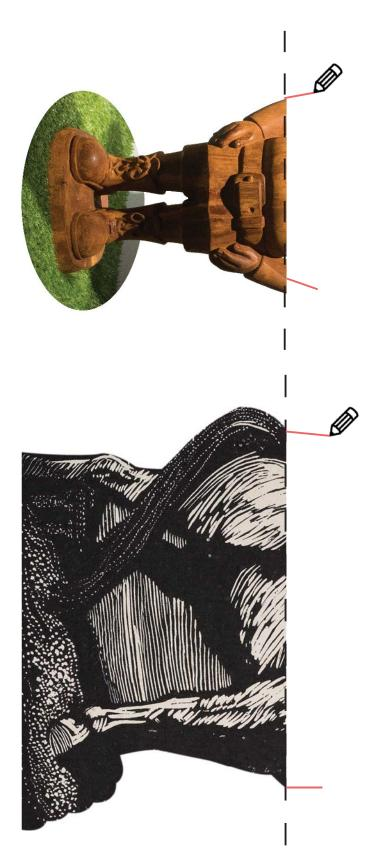
| j | b | t | е | r | k | а | Х | r | r | 0 | t |
|---|---|---|---|---|---|---|---|---|---|---|---|
| С | l | а | W | i | W | g | n | а | f | b | е |
| q | U | i | h | 0 | 0 | f | m | 0 | е | r | n |
| t | n | l | е | 0 | е | 0 | n | 0 | l | а | t |
| g | f | h | У | r | r | t | р | Х | W | е | а |
| V | С | f | b | n | V | n | Z | а | S | а | С |
| е | е | l | u | j | k | S | S | V | m | r | l |
| k | W | U | q | g | n | m | S | l | i | m | е |
| i | u | f | е | а | t | h | е | r | b | b | р |
| р | r | f | У | 0 | е | k | r | У | k | 0 | i |
| S | f | h | S | а | i | j | l | е | ğ | S | r |
| m | n | 0 | n | е | е | У | е | ð | h | е | t |

Rārangi kupu (word list)

| claw | hoof | horn |
|---------|-------|----------|
| slime | fluff | talon |
| fang | wing | tentacle |
| one eye | spike | leg |
| feather | tail | arm |

The Manaia is a mythological creature in Māori culture. Usually they are depicted as having the head of a bird, the tail of a fish, and the body of a man.

Momorua (hybrid) creatures mix two or more forms together – think of the half-man, half-horse centaur. Fold these pages in half and, without looking, complete each image with your favourite animals or objects.




Exquisite corpse (from the French cadavre exquis!): where words or images are mixed together.

The technique was invented by surrealist artists. Each person adds to a drawing based on a set of rules, or by only seeing part of what the last person has drawn.





There are many traditions of **tipua** (strange beings) from Aotearoa, and cautionary tales about these mythological **Māori** creatures. Fill in this crossword with **kupu** (words) from the list on the right and then learn about these tipua.



Rārangi kupu (word list)

Pākehakeha Ponaturi Manaia Tipua Hōkioi

Marakihau Patupaiarehe Pouākai Taniwha Te Wheke-a-Muturangi



Tipua descriptions

Across

- 1. Elusive beings that live in deep pools in rivers, dark caves, or in the sea.
- 3. A name for the legendary large eagle endemic to **Aotearoa**, also known as Haast's eagle.
- 4. Fair-skinned sea creatures that possessed canoes made of reeds that change magically into sailing vessels.
- 5. Stylised carving figure often depicted as having the head of a bird, the tail of a fish, and the body of a man.
- 6. Goblin, foreigner, demon, object of fear, strange being.
- 7. Semi-human figure with a long tubular tongue and a curled appendage ending in a fish tail.
- 8. Fairy-like beings who could lure people away from safety with the music of their flutes.


Down

- Monstrous octopus that belonged to Muturangi and was pursued to Aotearoa by Kupe.
- 2. Large endemic eagle with vulture-like bill, thick talons, and a three-metre wingspan.
- 4. Sometimes described as sea fairies, these beings have red hair, white skin, and fingers with long, evil claws.

Create a **pūrākau** (story) by using the **kupu** (words) list at the bottom to fill in the blank spaces. Match the colours! Then draw your pūrākau on the opposite page.


"I know of a strange and curious creature who lives in the __________. It is an odd mix of animals that I've never seen before. I think it's what they call a 'hybrid' creature – part ________ and part _______, and probably a few more. I saw it one ________ day as I walked to the ________ alone. I didn't realise I had just stumbled into its home. At first I thought it was ________, but I tried to wait and see, if the curious creature would be ________ and talk nice to me. It turns out the only friends it has are _______ and _______. They liked to play _______ games in the ______. So decided I should leave them be, as I heard my mother calling that it was time for tea."





Be your own **tipua rerekē** (curious creature)!

- Step 1. Cut out this kanohi kē (mask)
- Step 2. Decorate your mask (e.g. horns! feathers! more eyes!)
- Step 3. Rarrrr!





This activity book was created for the Toi Art exhibition:



He Tipua Rerekē, he Taniwha Whakamīharo

Artworks:

Activity 1: Frank Craig, Goblin market, 1911, oil on canvas. Te Papa (1912-0021-11)

Activity 4: Brama brama (NZ) - Ray's Bream, 1872, by Frank Edward Clarke. Te Papa (1992-0035-2278/86)

Activity 4: Lionel Lindsay, *Bookplate - Campbell Dodgson*, 1923, wood engraving on paper. Donated by Mrs Harold Wright, 1963. Te Papa (1963-0006-106)

Gnomes: Gregor Kregar, Ridiculous Sublime - Iron Thinker, 2018, cast iron. On loan from the artist

Monster graphics on page 14 created by Freepik.

\$

© Te Papa. Except for the Te Papa logo and the illustrations, this activity book by the Museum of New Zealand Papa Tongarewa is licensed under a Creative Commons Attribution-NonCommercial 4.0 International Licence.

Please note that the reuse or adaption of the Te Papa logo and the illustrations outside of the context of this activity book is not covered under this licence. Attribution should be in written form and not by reproduction of the Te Papa logo. If you publish, distribute or otherwise disseminate this work to the public without adapting it, the following attribution to Te Papa should be used:

Source: "Museum of New Zealand Te Papa Tongarewa (Te Papa) https://tepapa.nz/monsters and licensed by Te Papa for re-use under the Creative Commons Attribution-NonCommercial 4.0 International Licence."

If you adapt this work in any way or include it in a collection, and publish, distribute or otherwise disseminate that adaption or collection to the public, the following attribution to Te Papa should be used:

"This work is [based on/includes] the Museum of New Zealand Te Papa Tongarewa's "Curious Creatures & Marvellous Monsters activity book" which is licensed by Te Papa for reuse under the Creative Commons Attribution-NonCommercial 4.0 International Licence."

18 AUG - 4 NOV 2018 tepapa.nz/monsters

